

# LOW TEMPERATURE EMERGENCY



### **Applications**



Cool Rooms

enclosures and are rated IP66/67.



Freezers



Food Processing



Alpine Regions





### **Features and Benefits**





- IP66/67
- IK08
- · -25°C and -40°C options
- · Clevertest Plus System compatible















# **LOW TEMPERATURE EMERGENCY**

ORDERING INFORMATION		LP 0 2	L10 <b>0</b> 2	L10 <b>3</b>		
IS / PART#	Standard	CLIFE-PRO-WP-IPREM	LLIFE-PRO-WP-IPREM	LWPLIFE-PRO-FZR		
	Clevertest Plus System Compatible	Yes	Yes	No		
OPTION	DALI	CLIFE-PRO-WP-DALI-IPREM	LLIFE-PRO-WP-DALI-IPREM	-		
TEST	Zoneworks® XT Hive	CLIFE-PRO-WP-HV-IPREM	LLIFE-PRO-WP-HV-IPREM	LWPLIFE-PRO-FZR-HV		
Carton Quantity						
Weight - Single (Carton)		1.4	3.5kg			
Dimensions (L x W x H) - Control Pack		232mm x 40	380mm x 190mm x 130mm			
Dii	mensions (L x W x H) - Head	122mm x 120	122mm x 120mm x 75mm			

POWER, LAMPS AND BATTERY	LP 0 2	L10 <b>0</b> 2	L10 🗿				
Power Consumption (Standby / Max)	0.4W / 4.7W	0.4W / 4.7W	0.4W / 2.7W				
Lamp(s)	Dual LED (Lifetime Warranty on the Lamp Head and Loom Assembly)						
Battery	Lithium Iron Phosphate	Lithium Nanophosphate®	Lithium Nanophosphate®				
Voltage / Capacity (mAh)	3.2V/6400mAh 3.3V/5000mAh 3.3V/5000mAh						
Charging Method	Intelligent Current Limited Constant Voltage						

TECHNICAL SPECIFICATIONS	LP 12	L10 🗿					
Operating Mode	Non-Maintained						
Voltage (V) (Frequency (Hz))	240V AC (50HZ)						
Operating Temperature	1°C to 40°C (Control Pack) -40°C to 40°C (Lamp Head) -25°C to 40°C						
Ingress Protection Rating (IP)	IP66/67						
Impact Rating (IK)	IK08						

CLASSIFICATION	LP 12	L10 1 2	L103		
СО	D63	D63	D50		
C90	D63	D63	D50		

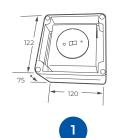
SPACING TABLE AND MOUNTING HEIGHTS - AS/NZS 2293.1:2018 (MINIMUM LIGHT LEVEL OF 0.2 LUX)														
Classification	2.1m	2.4m	2.7m	3.0m	3.3m	3.6m	4.0m	4.5m	5.0m	6.0m	7.0m	8.0m	9.0m	10.0m
D50	11.5	13.2	14.8	16.5	18.1	19.8	21.8	22.5	23.1	24.1	24.9	25.4	25.7	25.8
D63	11.5	13.2	14.8	16.5	18.1	19.8	22.00	24.5	25.2	26.4	27.3	28.0	28.5	28.8

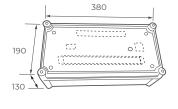
Care should be taken when spacing luminaires at the distances indicated by the shaded regions to ensure conformance to AS/NZS2293.1, Clause 4.3 is maintained. A single emergency luminaire shall not serve an area of greater than 500 m².

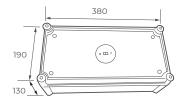
#### For 1 lux and AS/NZS 2293.1:2005 spacing tables please visit: https://clevertronics.com.au/spacing-tables/

## Product Configuration:

- Surface Mount with WP Remote Enclosed Gear (-40°C)
- WP remote Enclosed Gear
- Surface Mount with Integral Gear (-25°C)







2



Dimensions (mm)

#### clevertronics.co.nz clevertronics.com.au

1 Caribbean Drive, Scoresby VIC 3179 P +61 3 9559 2700 F +61 3 9559 2799 E info@clevertronics.com.au



 $<sup>\</sup>hbox{*Warranty information located at: https://clevertronics.com.au/warranty-statement/}\\$